

#### **Table of Contents**

Warning Lights	3-21
Brake/Tail/Turn Signals	22
Turn Signals	23
Back-Up Lights	24
Scenelights	25
Sceneughts	25
Interior Lights	26-27
Miscellaneous	28-29
24 VDC Lights	30-31
Pioneer™ Work Lights	31

## **Lighting Certifications**

KKK 1822-F - Federal Ambulance Specification

CAC, Title 13, Article 22 (Red, Blue and Amber lightheads)

NFPA 1901 - (2009 Edition) For NFPA application consult current NFPA Specification Lighting Packages Catalog

#### Warning Lamps and Devices

**SAE J595** - Flashing Warning Lamps for Authorized Emergency, Maintenance, and Service Vehicles (Jan 90)

SAE J845 - 360° Warning Devices for Authorized Emergency, Maintenance, and Service Vehicles (May 97) Class 1, Class 2, Class 3 (Includes selective coverage)

## Signalling and Marking Lighting Devices and Systems

**SAE J586** - Stop Lamps for use on Motor Vehicles Less than 80" (2032mm) in Overall width (Sep 95)

**SAE J585** - Tail Lamps (Rear position Lamps) for Use on Motor Vehicles Less than 80" (2032mm) in Overall width (Dec 94)

**SAE J588** - Turn Signal Lamps for Use on Motor Vehicles Less than 80" (2032mm) in Overall width (Dec 94)

**SAE J592** - Clearance, Side Marker, Identification Lamps (Dec 94)

**SAE J593** - Back-up Lamps (Reversing Lamps) (Oct 95)

**SAE J593C** - Back-up Lamps (Reversing Lamps) (Feb 68)

**SAE J914** - Side Turn Signal Lamps for Vehicles less than 36' (12m) in Length (Jan 95)

**SAE J1432** - High Mounted Stop lamps for Use on Vehicles 80" (2032mm) or More in Overall Width (Sept 97)

**SAE J1957** - Center High Mounted Stop Lamp Standard for Vehicles Less than 80" (2032mm) in Overall Width (Jun 93) **SAE J2039** - Side Turn Signals Lamps for Large Vehicles (Jun 94)

**SAE J2040** - Tail Lamps (Rear Position Lamps) for Use on Vehicles 80" (2032mm) or More in Overall Width (Apr 99)

**SAE J2042** - Clearance, Side Marker, and Identification Lamps for Use on Motor Vehicles 80" (2032mm) or More in Overall Width (Jun 96)

**SAE J2261** - Stop Lamps and Front and Rear-Turn Signal Lamps for Use on Motor Vehicles 80" (2032mm) or More in Overall Width (Mar 96)

**SAE J1398** - Stop Lamps for Use on Motor Vehicles 80" (2032mm) or More in Overall Width

**SAE J1395** - Turn Lamps for Use on Motor Vehicles 80" (2032mm) or More in Overall Width

#### NEW Introducing Scan-Lock™+ by Whelen Scan-Lock+ is the simplest way to change Whelen flash patterns. Designed for optimal convenience, Scan-Lock+ features an easy to use interface and utilizes a Bluetooth connection. Download the Scan-Lock+ app and browse, test, and assign Whelen flash patterns right from your phone. Visit http://www.whelen.com/scanlockplus for more information. Model Description Scan-Lock+ Wireless Programmer, requires smartphone app to operate PROGRAM2 (replaces PROGRAM1)


#### SurfaceMax™ Series

- SAE Class 1 Certified
- Super-LED® with full-fill optic
- Easy to install patented mounting technology snaps into place and provides a clean look
- Hard-coated lenses minimize environmental damage from sand, sun, salt, and road chemicals
- 100% solid-state electronics
- Rated IP67 for dust and water resistance
- Hi/Low power
- · Optional Chrome or Black flange
- Lack of metallic fasteners prevent galvanic corrosion, preventing paint defects
- Fits existing mounting footprint of Hundred Series lightheads (backwards compatible to existing mounts)
- Five year warranty

## For SurfaceMax Brake/Tail/Turn lights and Turn signals see pages 21 and 22







C6LRC with C6FC



C7LRC with C7FB

Model	Optics	Mount	Color	Lens	VDC	Amps	Patterns	Cable	Size w/ Flange							
C9L*				Color			139		8.133" (207mm) H x							
C9L*C				Clear		2.5/peak	Scan-Lock™									
C9*S				Color		1.0/avg	Requires		10.133" (257mm) W x 1.565" (40mm) D							
C9*SC				Clear			optional flasher									
C7L*											Color			75		
C7L*C	Commented		A, R,	Clear	10	12	1.25/peak	Scan-Lock	12" Pigtail	4.079" (104mm) H x						
C7*S	Super-LED		B, W	Color	12	0.5/avg	Requires	12 Figidii	8.289" (211mm) W x 1.575" (40mm) D							
C7*SC				Clear			optional flasher									
C6L*				Color	r		75									
C6L*C		Clear 1.3/peak		Scan-Lock		5.150" (131mm) H x										
C6*S			Color 0.52/avg		Requires		7.560" (192mm) W x 1.565" (37mm) D									
C6*SC				Clear			optional flasher									

 $Replace * symbol in model number with letter indicating color desired: \ A=Amber, B=Blue, C=White, R=Red \\$ 

	Model				
C9	C7	C6	Option Description		
C9FB	C7FB	C6FB	Black flange		
C9FC	C7FC	C6FC	Chrome plated flange		

#### ION™ T-Series™



- SAE Class 1 Certified
- · Linear Super-LED® optics
- Available in SOLO<sup>™</sup> or DUO<sup>™</sup> models
- SOLO models available in single or split colors
- Hard-coated lenses
- Rated IP67 for dust and water resistance
- Easily surface mounts with two screws
- Includes Black flange
- Available with Smoked lenses
- Five year warranty

#### **ION Mini T-Series**

- SAE Class 1 Certified
- Linear Super-LED optics
- Hard-coated lenses
- Rated IP67 for dust and water resistance
- · Easily surface mounts with two screws
- Includes Black flange
- Five year warranty













TLMIB

**FDLIO**). TLI

ΤI	MI2D	

Model	Series	Optics	Technology	Mount	Color	Lens	VDC	Amps	Patterns	Cable	Size
TLI*					A, B, R, W	Clear					1.5" (38mm) H x 5.14" (127mm) W x 0.5" (13mm) D
TLI*X		0010			A, D, N, VV	Smoked			25		
TLI#		S0L0				Clear		0.6/peak 0.24/avg	Scan-Lock™		
TLI#X	T-Series			R/W, B/W, A/W, R/B, A/B Surface A/G		Smoked					
TLI2#					,	Clear			69 4 Wire Scan-Lock 6" Pigtail		
TLI2X#		DUO	Linear Super-LED®			Smoked	12				
TL12P			Super-LLD		Clear				o rigian		
TLMI*	Mini	S0L0			A, B, R, W R/W, B/W, A/W, R/B, R/A A/B	Clear	Clear -	0.4/peak 0.16/avg	25 Scan-Lock 69 Scan-Lock		1.5" (38mm) H x 3.375" (85mm) W x 0.5" (13mm) D
TLMI2#	T-Series	DUO				Glear		0.2/peak 0.08/avg per color			

Replace \* symbol in model number with letter indicating color desired: A=Amber, B=Blue, C=White, R=Red Replace # in model number with letter indicating split or DUO color desired: D=Red/White, E=Blue/White, F=Amber/White, J=Red/Blue, M=Amber/Blue, K=Red/Amber

Model	Option Description
TIONFC	Chrome plated flange
TIONBKT1	"L" mounting bracket
TIONBKT2	License plate bracket for 2 lights

Model	Option Description
TIONBKT3	"L" mounting bracket for 2 lights
TIONBKT4	Universal over/under "L" bracket for 2 lights
TIONMFC	Mini T-Series Chrome flange

WARNING: These products may contain chemicals known to the State of California to cause cancer and birth defects or other reproductive harm. For more information, visit whelen.com/regulatory.

#### ION™ & WION Series 🐸

- SAE Class 1 Certified
- ION models feature TIR directional optics
- WION models feature wide-angle optics
- Available in single or split colors
- Includes steady-burn, alternating, and simultaneous patterns
- Hard-coated lenses minimize environmental damage from sand, sun, salt, and road chemicals
- Synchronize to other Whelen sync products
- Go undercover with Smoked lenses
- 12 VDC
- Five year warranty





WIONSMR



WXONSMC

Model	Optics	Technology	Mount	Color	Lens	Housing	Amps	Patterns	Cable	Size
ION*				4.5.5.44	Clear					
XON*	Directional			A, B, R, W	Smoked					
ION#	Directional			R/W, A/W,	Clear					
XON#			Universal	R/B, B/A	Smoked					1" (25mm) H x
WION*			Universal	A D D W	Clear					4" (101mm) W x 1.25" (32mm) D
WXON*	Wide-			A, B, R, W	Smoked					
WION#	angle			R/W, A/W, R/B, B/A	Clear	Black 1/peak 0.40/avg				
WXON#		0 1500			Smoked		1/peak	25 Scan- Lock™	6" Pigtail	
IONSM*		Super-LED®		A, B, R, W	Clear					
XONSM*	D' l' l				Smoked					1.688" (43mm) H x
IONSM#	Directional			R/W, A/W,	Clear					
XONSM#			Surface,	R/B, B/A	Smoked					
WIONSM*			includes flange	A D D 14/	Clear					6" (150mm) W x 1.125" (28mm) D
WXONSM*	Wide-			A, B, R, W	Smoked					, ,
WIONSM#	angle			R/W, A/W,	Clear					
WXONSM#				R/B, B/A	Smoked					

Replace \* symbol in model number with letter indicating color desired: A=Amber, B=Blue, R=Red, C=White Replace # in model number with letter indicating split color desired: D=Red/White, F=Amber/White, J=Red/Blue, M=Blue/Amber



Model	Option Description
IONK1B	Swivel mount bracket, Black
IONGROM	Grommet mount kit
IONPEDB	Pedestal mount, Black
IONBKT1	License plate bracket for 2 lights

Model	Option Description
IONBKT2	Rear hatch bracket, 2013-2019 Ford Police Interceptor Utility for 6 lights
IONBKT4	Rear hatch bracket, 2013-2019 Ford Police Interceptor Utility for 2 lights
IONBKT5	Universal mount, reversed, remove screws without removing light
IONBKT6	Rear hatch bracket, 2015-2019 Chevy Tahoe for 2 lights
IONBKT7	Grille mount bracket, 2015-2019 Chevy Tahoe for 2 lights















## ION™ DUO™ & TRIO™ Series 🧀

- SAE Class 1 Certified
- Interleaved technology and new Linear-LED® optics
- Individual control of each color
- Hard-coated lenses minimize environmental damage from sand, sun, salt, and road chemicals
- Synchronize to other Whelen sync products
- Go undercover with SAE Class 1 Certified Smoked lenses
- 12 VDC
- Five year warranty





Model	Optics	Technology	Mount	Color	Lens	Housing	Amps	Patterns	Cable	Size																
12#	DUO			R/W, B/W, A/W, R/B, B/A	Clear			69 Scan-		1" (25mm) H x																
XI2#	DOO		Universal		Smoked		1/peak	Lock™																		
13#	TRIO		Ulliversal	R/B/W, R/B/A,	Clear			33 Scan- Lock		4" (101mm) W x 1.25" (32mm) D																
XI3#	THIO	Linear-LED		R/A/W, B/A/W	Smoked	Black 0.40/a			6" Pigtail																	
I2SM#	DUO	Lillear-LED	Surface,	R/W, B/W, A/W,	Clear		per color	69																		
XI2SM#	роо			Surface,	R/B, B/A	R/B, B/A	R/B, B/A	R/B, B/A	ce,	ace,	,   ' '	', '	.	ce,	irface,	rface,	R/B, B/A	Smoked			Scan- Lock					
I3SM#	TRIO		includes flange	R/B/W, R/B/A,	Clear			33	6" (150mm) W x 1.125" (28mm) D																	
XI3SM#	INIU			R/A/W, B/A/W				Scan- Lock																		



For DUO lightheads replace symbol # with letter indicating colors desired: D=Red/White, E=Blue/White, F=Amber/White, J=Red/Blue, M=Blue/Amber For TRIO lightheads replace symbol # with dual letters indicating colors desired: JC=Red/Blue/White with White override, JA=Red/Blue/Amber with Amber override, KC= Red/Amber/White with White override, MC=Blue/Amber/White with White override

Model	Option Description
IONK1B	Swivel mount bracket, Black
IONGROM	Grommet mount kit
IONPEDB	Pedestal mount, Black
IONBKT1	License plate bracket for 2 lights

Model	Option Description
IONBKT2	Rear hatch bracket, 2013-2019 Ford Police Interceptor Utility for 6 lights
IONBKT4	Rear hatch bracket, 2013-2019 Ford Police Interceptor Utility for 2 lights
IONBKT5	Universal mount, reversed, remove screws without removing light
IONBKT6	Rear hatch bracket, 2015-2019 Chevy Tahoe for 2 lights
IONBKT7	Grille mount bracket, 2015-2019 Chevy Tahoe for 2 lights



## ION™ V-Series™ 🚕

- SAE Class 1 Certified
- Available in 3-in-1 combination warning, alley/flood, and puddle light or in single color warning only models
- Single color models have combination 180° and TIR directional warning
- Includes steady-burn, alternating, and simultaneous patterns
- Black, White, or Chrome housing
- Hard-coated lenses minimize environmental damage from sand, sun, salt, and road chemicals
- Synchronize to other Whelen sync products
- Go undercover with SAE Class 1 Certified Smoked lenses
- 12 VDC
- Five year warranty



Model	Optics	Technology	Mount	Colors	Lenses	Housing	Amps	Patterns	Cable	Size
IONV3*					Clear	Black				47. (05) 11
XONV3*			Universal	ı	Smoked	Black				1" (25mm) H x 4.063" (104mm) W x 2.188" (56mm) D
IONV3*W				A, B, R, W	Clear	White	Warning 0.76		6" Pigtail	
IONSV3*	V-Series	Linear Super-LED®		warning with W	Clear	Black	Alley 0.31			
XONSV3*			Surface,	illumination	Smoked	Black	Puddle 0.12	25 Scan- Lock™		1.688" (43mm) H x 6" (150mm) W x 2" (50mm) D
IONSV3*W			includes flange		Clear	White				
IONSV3*C					Clear	Chrome				
XONV1*			Universal		Smoked	Black				1" (25mm) H x 4.063" (104mm) W x 2.188" (56mm) D
IONV1*					Clear	Black				
IONV1*W					Clear	White				2.100 (3011111) D
IONSV1*	V-Series with directional	Linear and TIR Super-LED		A, B, R, W	Clear	Black	1.147			
XONSV1*	unectional	Super-LED	Surface,		Smoked	Black				1.688" (43mm) H x
IONSV1*W			includes flange		Clear	White				6" (150mm) W x 2" (50mm) D
IONSV1*C					Clear	Chrome				

Replace \* symbol in model number with letter indicating color desired: A=Amber, B=Blue, R=Red, C=White

Model	Option Description
IONK1B	Swivel mount bracket, Black
IONGROM	Grommet mount kit
IONPEDB	Pedestal mount, Black
IONBKT1	License plate bracket for 2 lights

Model	Option Description
IONBKT2	Rear hatch bracket, 2013-2019 Ford Police Interceptor Utility for 6 lights
IONBKT4	Rear hatch bracket, 2013-2019 Ford Police Interceptor Utility for 2 lights
IONBKT5	Universal mount, reversed, remove screws without removing light
IONBKT6	Rear hatch bracket, 2015-2019 Chevy Tahoe for 2 lights
IONBKT7	Grille mount bracket, 2015-2019 Chevy Tahoe for 2 lights





IONGROM











#### Micron<sup>™</sup> Series 🚕

- SAE Class 1 Certified
- Fully encapsulated for moisture, vibration, and corrosion resistance
- Hard-coated lenses minimize environmental damage from sand, sun, salt, and road chemicals
- Synchronize to other Whelen sync products
- Go undercover with Smoked lenses
- Stud mount allows for easy and simple surface mount installation
- Five year warranty





Model	Technology	Mount	Color	Lens	Flange	VDC	Amps	Patterns	Cable	Size	
MCRNS*			A D D W		Black						
MCRNSC*			A, B, R, W	Clear	Chrome						
MCRNS#		Surface	R/W, A/W, B/R, A/R	Gleai	Oloui	Black					
MCRNSC#		Surface		Chrome	12	0.6/peak	25	6" Pigtail	0.875" (23mm) H x		
MCRNS*X	Linear			Black							
MCRNS#X	Super-LED®		R/W, A/W, B/R, A/R		DIACK	12	0.24/avg	Scan-Lock™	o Piylaii	4" (102mm) W x 0.875" (23mm) D	
MCRNT*			A,B,R,W,		01	Class					
MCRNT#		Stud	R/W, A/W, B/R, A/R  A,B,R,W,	Glear	_						
MCRNT*X		Stuu		_							
MCRNT#X			R/W, A/W, B/R, A/R	W, AW, B/R, A/R							

Replace \* symbol in model number with letter indicating color desired: A=Amber, B=Blue, C=White, R=Red Replace # in model number with letter indicating split color desired: D=Red/White, F=Amber/White, J=Red/Blue, K=Amber/Red, M=Blue/Amber

Model	Option Description
MCRNB1	Black angle "L" mounting bracket
MCRNB2	License plate bracket for two lights





WARNING: These products may contain chemicals known to the State of California to cause cancer and birth defects or other reproductive harm. For more information, visit whelen.com/regulatory.

#### Mirror-Beam<sup>™</sup> Series

- SAE Class 1 Certified
- Custom textured Black vacuum formed ABS housings fit over existing mirror glamour caps
- Available with ION™ standard warning or ION V-Series™ 3-in-1 combination warning, alley/flood, and puddle light
- Hard-coated lenses minimize environmental damage from sand, sun, salt, and road chemicals
- Includes multiple Scan-Lock<sup>™</sup> flash patterns (with Phase 1 and Phase 2 for alternating or simultaneously flashing lights) and steady-burn plus synchronize feature
- Available in split LED colors
- Optional color lenses are available for customer installation
- Go undercover with Smoked lenses
- 12 VDC
- Five year warranty



MBDC11JJ

Model	Series	Color	Lens	Amps	Patterns	Cable	Vehicle
MBCT15**		A D D 144	Clear				
MXCT15**		A, B, R, W	Smoked				Chevy Tahoe and
MBCT15JJ		D/D	Clear				Suburban 1500, 2015-2019
MXCT15JJ		R/B	Smoked				
MBDC11**		4 D D W	Clear				
MXDC11**		A, B, R, W	Smoked				Dodge Charger, 2011-2019
MBDC11JJ		R/B	Clear				Douge Gliarger, 2011-2019
MXDC11JJ		n/ b	Smoked	4.04			
MBFT11**	ION	A, B, R, W	Clear	1.0/peak 0.40/avg		Two 15' cables with	
MXFT11**		A, D, N, W	Smoked	per lighthead	25 Scan-Lock	connectors	Police Interceptor Sedan,
MBFT11JJ		R/B	Clear				2013-2019
MXFT11JJ			Smoked				
MBFX11**		A, B, R, W	Clear				
MXFX11**		, 5, 11, 11	Smoked				Police Interceptor Utility,
MBFX11JJ		R/B	Clear				2013-2019
MXFX11JJ		11/10	Smoked				
MBFF17**		A, B, R, W	Clear				Ford Fusion, 2015-2019
MXFF17**		A, D, II, W	Smoked				101011031011, 2013-2019
VMCT15**			Clear				Chevy Tahoe and
VXCT15**			Smoked				Suburban 1500, 2015-2019
VMDC11**			Clear				Dadas Charasr 0011 0010
VXDC11**			Smoked	0.705			Dodge Charger, 2011-2019
VMFT11**	ION	A, B, R, W	Clear	0.765 warning 0.31 alley		Two 15'	Police Interceptor Sedan,
VXFT11**	V-Series		Smoked	0.12 puddle per lighthead		cables	2013-2019
VMFX11**			Clear	por nymmeau			Police Interceptor Utility,
VXFX11**			Smoked				2013-2019
VMFF17**		A, B, R, W	Clear				Ford Fusion, 2015-2019
VXFF17**		A, D, N, W	Smoked				1 010 FUSIOII, 2013-2019

Replace \* symbol in model number with letter indicating color desired: A=Amber, B=Blue, R=Red, C=White







#### V23, M2, & M4 Series

- SAE Class 1 Certified
- Available with a patented Linear-LED® designed reflector assembly
- Hard-coated lenses minimize environmental damage from sand, sun, salt, and road chemicals
- Surface mount via two screws
- Lens and reflector are a sealed assembly
- Synchronize to other Whelen sync products
- Built-in flasher models are synchronizable
- Five year warranty



Model	Optics	Technology	Color	Lens	VDC	Flasher	Patterns	Amps	Size	
V23*TPB	V-Series™ (includes			Clear				Warning 0.76/	0.000 % (00) 11	
V23*TPBX	Black flange)		A, B, R, W warning with	Smoked			26	peak 0.30/avg	2.688 " (68mm) H x 4.25" (109mm) W x 1.5" (38mm) D	
V23*TPC	V-Series (includes Chrome		W illumination	Clear			Scan-Lock™	Take-down 0.62 Perimeter 0.12		
V23*TPCX	flange)			Smoked				remineter 0.12	, ,	
M2*	5	A, B, R, W Color	12		25 Scan-Lock, including					
M2*C	Directional				12		steady-burn			
M2#			R/W, A/W, R/B, R/A	Clear		Built-in	69 Scan-Lock	1/peak 0.45/avg	2.5" (64mm) H x 4" (102mm) W x 1" (25mm) D	
M2W*				Color			26			
M2W*C	Wide-angle	0 1500	A, B, R, W				Scan-Lock, including steady-burn			
M2W#		Super-LED®	R/W, R/B, R/A	0.1.		-	69 Scan-Lock			
M4* M4*C			A, B, R, W  R/W, A/W, R/B, R/A	Color			125 Scan-Lock			
M4#	-					64 Scan-Lock	1.5/peak 0.6/avg			
M4*S				Color	12	Requires		0.0/avg	3.375" (86mm) H x	
M4*CS	Directional		A, B, R, W	COIOI		flasher (Purchased separately)	-		5.5" (138mm) W x 1.375" (35mm) D	
M4DW*			W with B or R		For 24 Volt,		50	Warning &	(3311111) D	
M4DWJ		W with R over B split	Clear	contact factory	Built-in	Scan-Lock	driving 1.0/peak 0.40/avg			
M4V2*	V-Series		A, B, R, W warning with W illumination	Oloui		Duiit-iii	25 Scan-Lock	Warning 1.0/peak 0.40/avg Perimeter 0.77	3.375" (86mm) H x 5.5" (138mm) W x 1.875" (47mm) D	

Replace \* symbol in model number with letter indicating color desired: A=Amber, B=Blue, R=Red, C=White Replace # in model number with letter indicating split color desired: D=Red/White, F=Amber/White, J=Red/Blue, K=Red/Amber









	Mo	odel		Option Description			
V23	M2	M4	M4V2	Option Description			
-	M2FC	M4FC	M4FC	Flange, Chrome			
-	M2FB	M4FB	M4FB	Flange, Black			
-	-	M4BRUSH	-	Brush guard, Black			
-	-	M4FC400	M4FC400	Flange, Chrome, adapts M Series to 400 Series style lightheads			
V23PEDB	M2PEDB	-	-	Pedestal mount kit, Black			
V23PEDC	M2PEDC	-	-	Pedestal mount kit, Chrome			
-	M2GROM	-	-	Grommet mount kit			
-	-	M4CT15B	M4CT15B	Fog light mount for 2015-2019 Chevy Tahoe, pair, Black			
		M4FF15B		Fog light mount, stainless steel, for 2015-2019 Ford F-150, pair, Black			
V23P20B	-	-	-	Angled surface mount, Black			
V23P20C	-	-	-	Angled surface mount, Chrome			
-	-	M4TM15B	-	Mirror mount, Ford Transit 2015-2019, pair, Black			
-	-	M4TB15B	-	Front lower side mount, Ford Transit 2015-2019, pair, Black			
-	-	4BKT1	-	Universal "L" mounting bracket			





















#### M6 & M7 Series

- SAE Class 1 Certified
- Available in warning and warning with perimeter models
- Patented Linear-LED® designed reflector assembly
- Hard-coated lenses minimize environmental damage from sand, sun, salt, and road chemicals
- · Surface mounted via two screws
- Built-in flasher models are synchronizable
- Choose solid, left/right, top/bottom, in/out, or diagonal sequencing
- Meets KKK 1822F, NFPA 1901, SAE, and EC65 specifications
- Five year warranty





Model	Optics	Technology	Colors	Lens	VDC	Flasher	Patterns	Amps	Size		
M6*			A, B, R, W	Color			159				
M6*C			Λ, Β, Π, Ψ			Built-in	Scan-Lock™		4.313" (109mm) H x 6.75" (170mm) W x 1.375" (35mm) D		
M6#	Directional		R/W, A/W, R/B, R/A	Clear		Duit iii	64 Scan-Lock	2.25/peak 0.9/avg			
M6*S			A D D W	Color		Requires flasher (Purchased separately)	-	0.0/4/9			
M6*CS			A, B, R, W	Clear							
M6V2*	V-Series™	Super-LED®	Super-LED®	Super-LED®	A, B, R, W warning with W	Color for warning, Clear for illumination	12		25 Scan-Lock	Warning 1.5/peak 0.60/avg	4.313" (109mm) H x 6.75" (170mm) W x 2.25" (57mm)
M6V2*C			illumination	Clear		Built-in		Perimeter 0.77	D		
M7*			A D D W	Color			159		3.375" (86mm) H x 7.625" (194mm) W x 1.375" (35mm) D		
M7*C		al	A, B, R, W	01			Scan-Lock				
M7#	Directional		R/W, A/W, R/B, R/A	Clear			64 Scan-Lock	2.25/peak			
M7*S				Color		Requires		0.9/avg			
M7*CS			A, B, R, W	Clear		flasher (Purchased separately)	-				

Replace symbol\* in model number with letter indicating color desired: A=Amber, B=Blue, C=White, R=Red, Replace symbol# in model number with letter indicating split color desired: D=Red/White, F=Amber/White, J=Red/Blue, K=Red/Amber











Model			Ontion Description
M6	M6V2	M7	Option Description
M6WLENX	-	M7WLENX	Replace Clear lens with a Smoked lens, for warning models only
M6FC	M6FC	M7FC	Chrome plated flange
M6FB	M6FB	M7FB	Black flange
M6BRUSH	-	M7BRUSH	Black brush guard
M6FC600	M6FC600	M7FC700	Chrome flange, adapts M Series to 600 or 700 Series style lightheads
M6P15C	-	-	Chrome 15° angled surface mount housing
M6P15B	-	-	Black 15° angled surface mount housing
M6FCV2	-	-	Chrome flange for two M6 lightheads, vertical (lightheads purchased separately)
M6FCV3	-	-	Chrome flange for three M6 lightheads, vertical (lightheads purchased separately)
M6FCV4	-	-	Chrome flange for four M6 lightheads, vertical (lightheads purchased separately)
M6HDLMTK	-	-	Headlight mount for ATI and KD housings, includes bracket and hardware
-	-	M7BKT1	Universal bracket for one lighthead
M6PTM5F	-	-	Front light pod for 8 M6 lightheads, Medium roof, Ford Transit 2015-2019
M6PTH5F	-	-	Front light pod for 8 M6 lightheads, High roof, Ford Transit 2015-2019
-	M6PT5R	-	Rear light pod for 6 M6 lightheads, Medium or High roof, Ford Transit 2015-2019
6BKT1			Universal "L" mounting bracket
6BKT2			Angled bracket push bumper mounting kit, Black







M7FC



M7FB



M7FC700














WARNING: These products may contain chemicals known to the State of California to cause cancer and birth defects or other reproductive harm. For more

#### **M9 Series**

- SAE Class 1 Certified
- DUO<sup>™</sup> Combination warning/scenelight
- DUO models feature independent control of color one and color two
- · Available in warning and warning with scenelight models
- Patented Linear-LED® designed reflector assembly
- Hard-coated lenses minimize environmental damage from sand, sun, salt, and road chemicals
- Surface mounted via two screws
- Built-in flasher models are synchronizable
- Choose solid, left/right, top/bottom, in/out, or diagonal sequencing
- Meets KKK 1822F, NFPA 1901, SAE, and EC65 specifications
- Five year warranty













M9JCZ

Model	Optics	Technology	Colors	Lens	VDC	Flasher	Patterns	Amps	Size	
M9*			A, B, R, W	Color			159			
M9*C			A, D, N, W	R/W, R/B, R/A  Clear  Built-in		Built-in	Scan-Lock™			
M9#	Directional		R/W, R/B, R/A			64 Scan-Lock	3/peak 1.2/avg			
M9*S			4 D D W	Color		Requires		1.2/4/9	0.5" (405) !!	
M9*CS			A, B, R, W flasher (Purchased separately)	-		6.5" (165mm) H x 10.375" (263mm) W				
M92#	DUO		R/W, B/W, A/W, R/B, B/A	01	12		2.4/peak 0.96/avg	x 1.375" (35mm) D		
M9*CZ	Combo	Super-LED®	A, B, R, W	Clear			33 Scan-Lock	Warning 1.58		
M9JCZ	DUO Combo		R/B	Color for warning, Clear for illumination					Scenelight 1.53	
M9V2*	V-Series <sup>™</sup> (includes		A, B, R, W warning with W					Built-in	25 Scan-Lock	Warning 2.4/peak 0.96/avg
M9V2*C	Chrome flange)		illumination	Clear				Scenelight 2.4	x 2.625" (66mm) D	

Replace symbol\* in model number with letter indicating color desired: A=Amber, B=Blue, C=White, R=Red, Replace symbol# in model number with letter indicating split color desired: D=Red/White, E=Blue/White, F=Amber/White, J=Red/Blue, K=Red/Amber, M=Blue/Amber







Model		Option Description					
M9	M9V2	option pescription					
M9WLENX	-	Replace Clear lens with a Smoked lens, for warning models only					
M9FC	-	Chrome plated flange					
M9FB	M9FB	Black flange					
M9BRUSH	-	Black brush guard					
M9FC900 M9VFC900		Chrome flange, adapts M Series to 900 Series style lightheads					
M9FCZ900		Flange Chrome, adapts M9 scenelight to 900 series mounting					
М9НТМ	5FC	Chrome-plated housings, sold in pairs for front driver and passenger side of the 2015-2019 Ford Transit Medium roof					
М9НТМ	5RC	Chrome-plated housings, sold in pairs for rear driver and passenger side of the 2015-2019 Ford Transit Medium roof					
M9HTH5FC		Chrome-plated housings, sold in pairs for front driver and passenger side of the 2015-2019 Ford Transit High roof					
M9HTH5RC		Chrome-plated housings, sold in pairs for rear driver and passenger side of the 2015-2019 Ford Transit High roof					















## TIR3™, LIN3™ & LINZ6™ Series 🧀

- Includes Black polycarbonate mounting flange
- Fully encapsulated for moisture, vibration, and corrosion resistance
- · Hard-coated lenses minimize environmental damage from sand, sun, salt, and road chemicals
- Synchronize to other Whelen sync products
- Includes steady-burn, alternating, and simultaneous patterns
- Split LINZ6 will alternate or simultaneous flash each color segment (3x3)
- Five year warranty





RSA02ZCR



RVR03ZCR



RSB03ZCR

LINZ6B

Model	Optics	Technology	Mount	Color	VDC	Amps	Patterns	Cable	Size
RS*03ZCR		TIR3	Horizonal, surface Vertical, surface						
RV*03ZCR		Super-LED®		A, B, R, W		0.40/peak 0.16/avg	25 Scan-Lock <sup>™</sup> 69 Scan-Lock	6" Pigtail	1.125" (28mm) H x 3.5" (89mm) W x 1.25" (32mm) D
RS*02ZCR		LIN3 Super-LED							
LINZ6*	Directional	LINZ6 Super-LED			'	0.75/peak 0.30/avg			
LINZ6#			Horizontal, surface	R/W, A/W, R/B, R/A					2" (48mm) H x
LINZ61				A/A					4" (102mm) W x 1.625" (40mm) D
LINZ62				B/B					
LINZ65				R/R					

Replace symbol\* in model number with letter indicating color desired: A=Amber, B=Blue, C=White, R=Red Replace symbol# in model number with letter indicating split color desired: D=Red/White, F=Amber/White, J=Red/Blue, K=Red/Amber

Model	Series	Option Description
RFLANGEC		Chrome plated flange kit
RFLANGCD		Deep Chrome plated flange kit
RFLANGEA	TIR3 LIN3	Cast aluminum flange kit
RFLANG2C		Chrome plated flange for dual lightheads
RFLANG2B	LINZ6	Black flange for dual lightheads
RGROMMET		Grommet mount kit
RBKT1		Mounting bracket for one lighthead
RBKT2		Mounting bracket for two lightheads
RBKT4	TIR3/LIN3	Swivel mounting bracket for one lighthead

NOTE: Mounting available for Harley-Davidson® Motorcycles. Refer to current Price List or Whelen Motorcycle Brochure for more information

Model	Series	Option Description
RBKT6		License plate bracket for 2 lightheads, horizontal
RBKT7		License plate bracket for 2 lightheads, vertical
RBKT10		Dodge Charger trunk mount, pair
RBKT14	TIR3	Above rear taillight bracket, Chevy Silverado/GMC 1500, 2014-2019
RBKT16	LIN3 LINZ6	Trunk Mount Bracket, pair, Ford Police Interceptor Sedan, 2013-2019
RBKT17		Above rear taillight bracket, Dodge Ram, 2014-2019
RBKT18		Above rear taillight bracket, Ford F-150, 2015-2019
RBKT19		Below rear taillight bracket, Ford F-150, 2015-2019
LINZ6FC		Deep Chrome plated flange kit
L6BKT2	LINZ6	Dodge Charger trunk mount, pair
L6BKT3		46° push bumper bracket

















RELANGEC



























#### LINV2™ V-Series™ 🚕

- Combination 180° warning and puddle light
- Includes Black flange
- Fully encapsulated for moisture, vibration, and corrosion resistance
- Hard-coated lenses minimize environmental damage from sand, sun, salt, and road chemicals
- Includes steady-burn, alternating, and simultaneous patterns
- Synchronize to other Whelen sync products
- Five year warranty





Model	Optics	Technology	Mount	Color	Lens	VDC	Amps	Patterns	Cable	Size	
LINV2*			Horizontal,	A, B, R, W, G	Clear Smoked		0.75 warning	25		1.5" (40mm) H x 3.875 (98mm) W x 1.625" (42mm) D	
LINV2*X			surface								
LINSV2*	V-Series	Super-LED®	Under		W, G	Clear	12	0.12 puddle	Scan-Lock™	6" Pigtail	1.125" (28mm) H x
LINSV2*X			surface mounting		Smoked					2.875" (73mm) W x 2.813" (71mm) D	

Replace symbol\* in model number with letter indicating color desired: A=Amber, B=Blue, C=White, G=Green, R=Red









Model	Series	Option Description
RFLANGEC		Chrome plated flange kit
RFLANG2C		Chrome plated flange for dual lightheads
RFLANG2B		Black flange for dual lightheads
RGROMMET		Grommet mount kit
RBKT1		Mounting bracket for 1 lighthead
RBKT2		Mounting bracket for 2 lightheads
RBKT4		Swivel mounting bracket
RBKT6		License plate bracket for 2 lightheads-horizontal
RBKT7	LINV2	License plate bracket for 2 lightheads-vertical
RBKT10		Dodge Charger trunk mount, pair
RBKT14		Above rear taillight bracket, pair Chevy Silverado/GMC 1500, 2014-2019
RBKT16		Trunk Mount Bracket, pair Ford Police Interceptor Sedan, 2013-2019
RBKT17		Above rear taillight bracket, pair Dodge Ram, 2014-2019
RBKT18		Above rear taillight bracket, pair Ford F-150, 2015-2019
RBKT19		Below rear taillight bracket, pair Ford F-150, 2015-2019

Model	Series	Option Description
LSVBKT13		Under-the-side view mirror mount, pair, Chevy Sliverado 1500/2500, 2014-2018
LSVBKT34		Under-the-side view mirror mount, pair, Police Interceptor Utility, 2013-2019
LSVBKT35		Under-the-side view mirror mount, pair, Dodge Charger, 2011-2019
LSVBKT38		Under-the-side view mirror mount, pair, Police Interceptor Sedan, 2013-2019
LSVBKT42	LINSV2	Under-the-side view mirror mount, pair, Dodge Ram 1500, 2011-2019
LSVBKT44		Under-the-side view mirror mount, pair, Dodge Durango, 2013-2019
LSVBKT45		Under-the-side view mirror mount, pair, Chevy Tahoe and Suburban, 2015-2019
LSVBKT47		Under-the-side view mirror mount, pair, Ford F-150, 2015-2019

NOTE: Mounting available for Harley-Davidson® Motorcycles. Refer to current Price List or Whelen Motorcycle Brochure for more information



















RFLANGEC

















#### 2G & 5G Series

- Fits all applicable industry mounting accessories
- Fully encapsulated for moisture, vibration, and corrosion resistance
- Hard-coated lenses minimize environmental damage from sand, sun, salt, and road chemicals
- Optional flange available for surface mounting
- Five year warranty



5GA00FAR 2GR00FRR

Model	Technology	Mount	Color	Lens	VDC	Amps	Patterns	Cable	Size
2G*00F*R		Grommet mount	nt des A, R A, R	R	300mA/avg,	45	10"	5.5" (140mm) Dia. x 1.25" (32mm) D (with grommet)	
5G*00F*R	LED	(includes vinyl grommet)		A, R	12	500mA/ peak	15 Scan-Lock™	12" Pigtail	3.188" (81mm) H x 7.438" (189mm) W x 1.25" (32mm) D (with grommet)

Replace symbol\* in model number with letter indicating color desired: A=Amber, R=Red

Mo	del	Ontion Decemention			
2G	5G	Option Description			
2GFLANGC	5GFLANGC	Surface mount Chrome plated flange kit			
2GFLANGB	5GFLANGB	Surface mount Black flange kit			
2GROMMET		Grommet mounting kit			
2GBKT1	5GBKT1	Black surface mount "L" bracket			
	5GBOXB	Optional 5G box, Black			









2GFLANGB

KT1

5GFLANGC

#### 3" & 3.5" Round Series

- Hard-coated lenses minimize environmental damage from sand, sun, salt, and road chemicals
- Five year warranty

#### 3" Round

• Ultra thin at only 7/16" (12mm) depth

#### **3.5**" Round

- · Solid or split color warning light
- Interleaved LEDs for combination warning and driving light



3" Round





PAR28B

PAR28DJ

Model	Optics	Technology	Mount	Color	VDC	Amps	Patterns	Cable	Size	
3S*00F*R	3" Round	LED	Surface	A,B,R		0.50mA/peak 0.25mA/avg	160 FPM		3" (76mm) Dia.	
PAR28*	3.5"			A,B,R,W		2mA/peak 0.9mA/avg	25 Scan-Lock		3.5" (89mm)	
PAR28#	Round	Linear6	F. P. D.	R/W, B/W, R/B	12		69 Scan-Lock	6" Pigtail		
PAR28D*	3.5" Round White Driving Light	Round White	Super-LED®	ED® Fog light	W with B or R		1mA/peak	50		Dia.
PAR28DJ					W with B over R		0.4mA/avg	Scan-Lock		

Replace symbol\* in model number with letter indicating color desired: A=Amber, B=Blue, C=White, R=Red Replace symbol# in model number with letter indicating split color desired: D=Red/White, E=Blue/White, J=Split Red/Blue

Model	Series	Option Description
3FLANGEC		Chrome plated flange
3GROMMET	3"Round	Rubber grommet kit







 $\bigcirc$   $\bigcirc$   $\bigcirc$   $\bigcirc$ 

3FLANGEC

3GROMMET



#### 4" Round Series 🚕

- SAE Class 1 Certified
- Hard-coated lenses minimize environmental damage from sand, sun, salt, and road chemicals
- Fully encapsulated for moisture, vibration, and corrosion resistance
- Synchronize to other Whelen sync products
- Supplied with adapter for PAR-36 (4.5") applications
- Five year warranty

#### Flat Lens

TIR6<sup>™</sup> Super-LED<sup>®</sup> with synchronize feature

#### **Extended Lens**

- Linear6<sup>™</sup> Super-LED with synchronize feature
- Optional flasher simultaneously flashes or alternates multiple LED lightheads



Linear6, Extended Lens TIR6, Flat Lens



Fog light mount

Model	Optics	Technology	Mount	Color	VDC	Amps	Patterns	Cable	Size				
2F*00Z*R	Flat lens	TIR6 Super-LED	Surface	A, R, B, W		0.8/max 0.32/avg	25 Scan-Lock™		4.25" (108mm) Dia. x 1.1875" Depth				
2E*00Z*R				A, R, B, W		25 Scan-Lock							
2E#00ZCR	Extended lens		Requires optional mounting	R/B, R/W, B/W				Pigtali					
2EP00ZCR			oug	A/G			69 Scall-Lock						
FEDC06*R		Linear6	2011-2018 Dodge	A, R, B, W	12	12 2/peak 0.9 avg	25 Scan-Lock		4.25"				
FEDC06#R	Extended	Super-LED	Durango	R/B, R/W, B/W			69 Scan-Lock		(108mm) Dia. x 2" Depth				
FDFP11*R	lens with fog						2011-2014 Ford	Interleaved W with R or B			25 Scan-Lock		X E Boptii
FDFP11JR	light mount, includes		Expedition, 2015-2017 Ford	Interleaved W with B over R			69 Scan-Lock						
FEFP11*R	mounting		Expedition SSV with	A, R, B, W			25 Scan-Lock						
FEFP11#R			round fog lights	R/B, R/W, B/W			69 Scan-Lock						

Replace first symbol\* in model number with letter indicating color desired: A=Amber, B=Blue, C=White, R=Red Replace last symbol\* in model number with letter indicating LENS color.

Replace # in model number with split color desired: D=Red/White, E=Blue/White, J=Red/Blue

Model	Option Description
2GROMMET	Rubber grommet kit, not for fog mount lights
2FLANGEC	Chrome flange kit, not for fog mount lights
2FLANGEB	Black flange kit, not for fog mount lights



#### Vertex<sup>™</sup> Series 🚕

- · Self-contained light with in-line lamp driver
- Designed to mount in composite style headlight or taillight, or surface mount to exterior surfaces with flange mount option
- VHB models for factory prepped Ford Interceptor Sedans and SUVs
- Fully encapsulated for moisture, vibration, and corrosion resistance
- Hard-coated lenses minimize environmental damage from sand, sun, salt, and road chemicals
- Synchronize to other Whelen sync products
- Clear outer lens, color LEDs
- · 24 Volt models available, contact factory
- Five year warranty



Smoked lens shown unlit with Black flange

Mode	el	Optics	Technology	Mount	Color	Lens	VDC	FPM	Amps	Cable	Size
VTX60	)9*				A, B,	Clear					
XTX60	9*				R, W	Smoked					
VTX60	)9#	Omni-directional			Split A, B,	Clear					
XTX60	)9#			1" Hole recess or Surface	R, and/or W	Smoked					
VTXD6	609*		(Mounting Purchased	A D D W	Clear						
XTXD6	609*	Directional/side		Soparatory)	separately) A, B, R, W	Smoked			0.750/ peak 0.30/avg	9'	1" (26mm) H x 1.625" (41mm) Dia.
VTXD60	09#	emitting shield	Super-LED®		Split A, B, R, and/or W	Clear	12	25 Scan-Lock™			
XTXD60	09#		-			Smoked					
VTX360	09*				A, B, R, W						
VTX360	09#	360° side emitter		1" Hole recess		Cloar					
VHB60	09*				A, B, R, W	Clear					
VHB60	09#	Omni-directional		Surface	Split A, B, R, and/or W						

Replace \* symbol in model number with letter indicating color desired: A=Amber, B=Blue, C=White, G=Green, R=Red Replace # in model number with letter indicating split color desired: D=Red/White, E=Blue/White, F=Amber/White, J=Red/Blue

Model	Option Description
VTXFC	Chrome plated flange
VTXFB	Black flange





## NEW Strip-Lite™ Plus

- SAE Class 1 Certified
- Available in SOLO<sup>™</sup> (single color) or DUO<sup>™</sup> (two color) models
- Standard durable Black flange easily surface mounts with two screws
- · Optional durable Chrome flange available
- Symmetrical center positioned wire exit
- Low current consumption
- Five year warranty



Model	Optics	Technology	Mount	Color	VDC	Amps	Patterns	Cable	Size w/ Flange
PS*01FCR	SOLO			A, B, R, W		0.80/peak 0.33/avg	25 Scan-Lock		0.525" (13mm) H, 1.68"
PS#02FCR	DUO	Linear-LED®	Surface	R/W, B/W, AW, R/B, R/A, B/A	12 VDC	0.80/peak 0.33/avg each color	69 Scan-Lock	12" pigtail	(43mm) W, 11.11" (282mm) L

Replace \* symbol in model number with letter indicating color desired: A=Amber, B=Blue, C=White, G=Green R=Red Replace # in model number with letter indicating split color desired: D=Red/White, E=Blue/White, F=Amber/White, H=Green/Clear, J=Red/Blue, K=Red/Amber L=Red/Green, M=Blue/Amber

Model	Option Description
PSBKT2	Branch Guard
PSEC	Chrome Flange





## OS™ Series

- Fully encapsulated for moisture, vibration, and corrosion resistance
- Hard-coated lenses minimize environmental damage from sand, sun, salt, and road chemicals
- Includes Chrome housing
- · Clear outer lens, color LEDs
- 24 Volt models available, contact factory
- Five year warranty





OSA00FCR

OSROOSCR

Model	Technology	Mount	Color	VDC	Amps	Patterns	Flasher	Cable	Size
0S*00FCR	5mm LED	Surface, includes	A, B, R, W	10	60mA/peak 30mA/avg	Single flash	Built-in	6"	1" (25mm) H x 1.5"(48mm) W x
0S*00SCR	Jillill LLD	Chrome flange	л, в, п, и	12	30mA	Steady	Requires flasher (Purchased separately)	Pigtail	0.5" (13mm) D

Replace symbol\* in model number with letter indicating color desired: A=Amber, B=Blue, C=White, R=Red







#### **400 Series**

- Available with Clear or color lens, V-Series<sup>™</sup> has Clear lens only
- V-Series has 3-in-1 combination warning, alley/flood, and ground illuminating puddle light
- · Available with or without internal flasher
- Hard-coated lenses minimize environmental damage from sand, sun, salt, and road chemicals
- · Single level is surface mount
- Single level models include Scan-Lock<sup>™</sup> flash patterns with steady-burn and synchronize feature
- Dual level has individual control of upper and lower level
- Five year warranty



4V3R



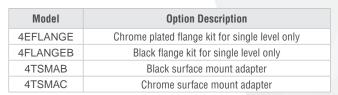


40R02ZCR

40RB5SCR

Model	Optics	Technology	Mount	Color	VDC	Amps	Patterns	Cable	Size
40**5SCR	Dual level warning	Linear	Requires optional mounting	A, B, R, W		1.8/peak 0.72/avg	Requires optional flasher		3.188" (77mm) H x 4.938" (124mm) W x 2" (50mm) D
40*02Z*R	Single level warning	Super-LED		71, 5, 11, 11	12	.90/peak 0.36/avg	25 Scan-Lock	6" Pigtail	3.188" (77mm) H x 4.938" (124mm) W x 1.375" (34mm) D
4V3*	Warning, alley/flood & puddle light	3-in-1 Super-LED lighting	Surface	A, B, R, W warning, steady W for alley and puddle		1.2 warning 0.40 alley 0.12 puddle	Warning has 25 Scan-Lock patterns		3.063" (77mm) H x 4.938" (124mm) W x 2.75" (69mm) D

Replace first symbol\* or \*\* in model number with letter indicating color desired: A=Amber, B=Blue, C=White, R=Red Replace last symbol\* in model number with letter indicating LENS color



Model	Option Description
4EGRILP	Grille-Master™ Chrome housing with swivel bracket
4EGRILB	Grille-Master Black housing with swivel bracket
4BKT1	Universal "L" mounting bracket





4FLANGEB









WARNING: These products may contain chemicals known to the State of California to cause cancer and birth defects or other reproductive harm. For more information, visit whelen.com/regulatory.



#### **500 Series**

- V-Series<sup>™</sup> has 3-in-1 combination warning, alley/ flood, and ground illuminating puddle light
- Single color combination 180° and TIR™ directional warning light
- Hard-coated lenses minimize environmental damage from sand, sun, salt, and road chemicals
- Requires optional mounting
- Solid color available with Clear or color lens
- V-Series and split color lights have Clear lens
- LEDs are rated for thousands of hours of operation
- Five year warranty









Rear waste truck light Cab mount

Model	Optics	Technology	Mount	Color	VDC	Amps	Patterns	Cable	Size
50*02Z*R	Horizontal mount warning			A, B, R, W		1.0/peak 0.40/avg			0.00
50**2ZCR	Horizontal mount split warning		Requires optional	A/A, B/B, R/R, W/W, R/W, B/W, A/W, A/G		0.50/peak 0.20/avg per side			1.625" (41mm) H x 5" (127mm) W x 1.75" (44mm) D
5V*02Z*R	Vertical mount warning	Linear Super-LED®	mounting	A, B, R, W	1.0/peak 0.40/avg	•			
50AA2SA2	Vertical mount for truck cab		Includes Chrome flange	Chrome A				(lighthead only)	
50A02SA1	Horizontal mount for rear of waste truck		Includes grommet & connector	А			25 Scan-Lock™	6" Pigtail	
50*03Z*R	Warning	TIDOM		A, B, R, W		0.63/peak 0.315/avg			1.625" (41mm) H x
50**3ZCR	Split warning	TIR6™ Super-LED	Requires	A/A, B/B, R/R, W/W, R/W, B/W, A/W		0.315/peak 0.125/avg per side			5" (127mm) Ŵ x 1.375" (35mm) D
5V1*	Warning	V-Series & TIR Super-LED	optional mounting	A, B, R, W, G		1.5/peak 0.6/avg			2.125" (54mm) H x
5V3*	Warning, alley/ flood & puddle light	V-Series Super-LED		A, B, R, W warning, with W illumination		0.12 warning 1.0 alley 0.5 puddle			5.375" (137mm) W x 1.625" (42mm) D

Replace symbol\* in model number with letter indicating color desired: A=Amber, B=Blue, C=White, G=Green, R=Red Replace last symbol\* in model number with letter indicating LENS color.

Model	Option Description					
5FLANGEB	Black flange kit					
5FLANGEC Chrome plated flange kit						
5FLANGEP	Polished aluminum flange kit					
5GROMMET	Rubber grommet kit					
5TSMAB	Black surface mount adapter, TIR6 Super-LED only					
5TSMAC	Chrome plated surface mount adapter, TIR6 Super-LED only					

	Model	Option Description				
	5LSMAB	Black surface mount adapter, Linear-LED® only				
	5LSMAC	Chrome plated surface mount adapter, Linear-LED only				
5BRUSH Aluminum brush guard for TIR6 only, requires flange						
	5BKT1	Universal mounting bracket for Super-LED				
	5GBKT1	"L" bracket for use with grommet mount lighthead only				
	5GM2LRC	Chrome plated grille mount for 2015-2017 Freightliner M2, pair				
	5IM2LRC	Chrome plated fender mount for 2015-2017 Freightliner M2, pair				



















WARNING: These products may contain chemicals known to the State of California to cause cancer and birth defects or other reproductive harm. For more

## 600 Rota-Beam™ Series

- 600 Series Rota-Beam features "rotating" technology, simulating the appearance of a rotating lighthead without any moving parts or motors for long-life reliability
- 100% solid-state electronics
- 180° horizontal light output
- Clear or color lens
- Hard-coated lenses minimize environmental damage from sand, sun, salt, and road chemicals
- Integrate with other Whelen Rota-Beam products through synchronize feature
- Five year warranty





6RBA



6RBRC

Model	Optics	Mount	Color	Lens	VDC	Amps	Patterns	Cable	Size
6RB*	Oscillating			Color		2.2/peak	14		4.188" (106mm) H x
6RB*C	Super-LED	Surface	A, R, B, W	Clear	12	1.1/avg	Scan-Lock™	6" Pigtail	6.563" (167mm) W x 3.438" (88mm) D

Replace symbol \* in model number with letter indicating color desired: A=Amber, B=Blue, C=White, R=Red

Model	Option Description
6FLANGEB	Black flange kit
6EFLANGE	Chrome plated flange kit
64FKIT	Kit to convert 600 Series to fit in old style 64 Series hole cutouts
6BKT1	"L" bracket push bumper mounting kit, Black
6BKT2	Angled bracket push bumper mounting kit, Black







6EFLANGE

## **Brake/Tail/Turn Lights**

- SurfaceMax<sup>™</sup> Series Super-LED<sup>®</sup> with all-new patented mounting technology
- Fully encapsulated for moisture, vibration, and corrosion resistance
- Hard-coated lenses minimize environmental damage from sand, sun, salt, and road chemicals
- Five year warranty



20R00XRR

M6BTT

Model	Optics	Technology	Mount	Color	Lens	VDC	Amps	Cable	Size
20R00XRR	4" Round		Requires optional mounting				0.4/high 0.4/low		4.25" (108mm) Dia.
M6BTT	M6 Series						0.85/brake 0.06/tail	6"	4.313" (109mm) H x 6.75" (170mm) W x 1.375" (35mm) D
M9BTTX	M9 Series	LED	Surface		R		0.75/brake 0.55/tail	Pigtail	6.5" (165mm) H x 10.375" (263mm) W x 1.375" (35mm) D
40BTT	400 Series			R 0.040/ta  12 0.40/bra 0.050/ta  C R 0.80/bra			0.375/brake 0.040/tail		3.188" (77mm) H x 4.938" (124mm) W x 2.75" (69mm) D
C6BTT	C6 Series					12	0.40/brake		5.150" (131mm) H x 7.560" (192mm) W x
C6BTTC	00 001100				С		0.050/tail		1.565" (37mm) D
C7BTT	C7 Series				R		0.80/brake	12"	4.079" (104mm) H x
C7BBTC	U/ Selles	SurfaceMax Super-LED			0.050/tail	0.050/tail Pigtail	8.289" (211mm) W x 1.575" (40mm) D		
C9BTT	CO Corios	- Gupo: 225	Surface		R		0.350/brake		8.133" (207mm) H x
C9BTTC	C9 Series				С	C R	0.040/tail		10.133" (257mm) W x 1.565" (40mm) D
PSR00XRR					R		0.5 high/0.05 low	6"	1" (25mm) H x
PSRASXCR	Strip-Lite™	LED with turn		R/A	С		0.225 turn/150mA brake/40mA turn	Pigtail	11.5" (292mm) W x 1.375" (35mm) D

		Ontion Description							
4" Round	M6	M7	M9	400	C6	<b>C</b> 7	C9	Strip-Lite	Option Description
2FLANGEC	M6FC	M7FC	M9FC	4EFLANGE	C6FC	C7FC	C9FC	-	Chrome plated flange
2FLANGEB	M6FB	M7FB	M9FB	4FLANGEB	C6FB	C7FB	C9FB	-	Black flange
-	M6BRUSH	M7BRUSH	M9BRUSH	-	-	-	-	PSBKT1	Brush guard
2GBKT1	-	-		-	-	-	-	-	"L" bracket
2GROMMET	-	-		-	-	-	-	-	Grommet mount kit
-	M6FCV2	-		-	-	-	-	-	Chrome flange, 2 lamps, vertical
-	M6FCV3	-		-	PLASC3V	-	-	-	Chrome flange, 3 lamps, vertical
-	M6FCV4	-		-	PLASC4V	-	-	-	Chrome flange, 4 lamps, vertical
	M6FC600		M9FC900		-	-	-	-	Chrome flange converts to 600 or 900 Series lighthead
			Adds additional amperage load						



## **Turn Signals**

- SurfaceMax<sup>™</sup> Series Super-LED<sup>®</sup> with all-new patented mounting technology
- Arrows may be mounted left or right
- 400 LED Series is turn indicator/front marker clearance light combination
- · M Series are surface mounted
- Hard-coated lenses minimize environmental damage from sand, sun, salt, and road chemicals
- Mounting options are purchased separately
- Five year warranty



Model	Optics	Technology	Mount	Color	Lens	VDC	Amps	Patterns	Cable	Size
M6T	M6 Series				0		0.75/peak	8		4.313" (109mm) H x 6.75" (170mm) W x 1.375" (35mm) D
М9Т	M9 Series	LED			C		1.2/peak	0	6" Pigtail	6.5" (165mm) H x 10.375" (263mm) W x 1.375" (35mm) D
40A00AAR	400 Series		Surface mount		A		0.4/peak 0.06/avg	2		3.188" (77mm) H x 4.938" (124mm) W x 2.75" (69mm) D
C6T	C6		Optional mounting	А		12	0.390/peak			5.150" (131mm) H x 7.560" (192mm) W x
C6TC	Series		available		С		0.156/avg		12"	1.565" (37mm) D
C7T	C7	SurfaceMax			Α		0.300/peak			4.079" (104mm) H x
C7TC	Series	Super-LED			C A		0.120/avg	6	pigtail	8.289" (211mm) W x 1.575" (40mm) D
C9T	C9						0.390/peak			8.133" (207mm) H x
C9TC	Series						0.156/avg			10.133" (257mm) W x 1.565" (40mm) D

		Mod	Option Description			
M6	M9	400	C6	C7	C9	Option Description
M6FC	M9FC	4EFLANGE	C6FC	C7FC	C9FC	Chrome plated flange
M6FB	M9FB	4FLANGEB	C6FB	C7FB	C9FB	Black flange
M6BRUSH	M9BRUSH	-	-	-	-	Brush guard
M6FCV2	-	-	-	-	-	Chrome flange for 2 lightheads, vertical
M6FCV3	-	-	PLASC3V	-	-	Chrome flange for 3 lightheads, vertical
M6FCV4	-	-	PLASC4V	-	-	Chrome flange for 4 lightheads, vertical
M6FC600	M9FC900	-	-	-	-	Chrome flange converts to 600 or 900 Series lighthead



## **Back-Up Lights**

- SurfaceMax<sup>™</sup> Series Super-LED<sup>®</sup> with all-new patented mounting technology
- 400 Series Super-LED® back-up lights
- Mounting options are purchased separately
- 400, 600, and 700 Series LED may additionally be used as interior lights
- Hard-coated lenses minimize environmental damage from sand, sun, salt, and road chemicals
- Five year warranty







hal	Auto	Miller	hai	hall	relike
	70	CO	οv	'CF	3

60C00VCR

Model	Optics	Technology	Mount	Color	VDC	Amps	Patterns	Cable	Size	
C6BU	SurfaceMax					0.83		12" Pigtail	5.150" (131mm) H x 7.560" (192mm) W x 1.565" (37mm) D	
M6BUW	M6 Series	Super-LED	Surface	Includes grommet W		1.6			4.313" (109mm) H x 6.75" (170mm) W x 1.375" (35mm) D	
M9BUW	M9 Series	ouper EED					1.8			6.5" (165mm) H x 10.375" (263mm) W x 1.375" (35mm) D
5GC00WCR	5G Series				W 12	0.15	Steady	6"	3.188" (77mm) H x 7.438" (189mm) W x 1.5" (38mm) D	
40C00VCR		LED	Horizontal				0.35		Pigtail	3.188" (77mm) H x
40BUH 40BUV	400 Series	Super-LED	Vertical			1.0			4.938" (124mm) W x 2.75" (69mm) D	
60C00VCR	COO Carias	LED minimum	May be			0.35			4.125" (105mm) H x	
60C00WCR	600 Series	LED maximum	surface mounted Optional			0.6			6.5" (165mm) W x 1.375" (35mm) D	
70C00VCR	700 Series	LED minimum				0.35			3.063" (78mm) H x 7.25" (184mm) W x	
70C00WCR	. 55 501100	LED maximum	mounting available			0.5			1.25" (31mm) D	

			Model				
	Supe	r-LED			LED		Option Description
5G	C6	M6	M9	400	400 600		
5GFLANGC	C6FC	M6FC	M9FC	4EFLANGE	6EFLANGE	7EFLANGE	Chrome plated flange
5GFLANGB	C6FB	M6FB	M9FB	4FLANGEB	6FLANGEB	7FLANGEB	Black flange
		M6BRUSH	M9BRUSH	-	-	-	Brush guard
		M6FCV2	-	-	-	-	Chrome flange for 2 lightheads, vertical
	PLASC3V	M6FCV3	-	-	PLAST3V	-	Chrome flange for 3 lightheads, vertical
	PLASC4V	M6FCV4	-	-	PLAST4V	-	Chrome flange for 4 lightheads, vertical
		-	-	-	CAST3H	-	Cast aluminum housing for 3 lightheads, horizontal
		-	-	-	CAST3	7CAST3	Cast aluminum housing for 3 lightheads, vertical
		-	-	-	CAST4V	-	Cast aluminum housing for 4 lightheads, vertical
		M6FC600	M9FC900	-	-	-	Chrome flange converts to hundred series lighthead



WARNING: These products may contain chemicals known to the State of California to cause cancer and birth defects or other reproductive harm. For more

## **Scenelights**

- Super-LED® surface mount lightheads are instant on with no warm-up time
- 900 and M9 Series lightheads are certified to meet KKK 1822-F requirements and AMD 024 Standard
- Hard-coated lenses minimize environmental damage from sand, sun, salt, and road chemicals
- Five year warranty

















6SC0ENZR

70C0ELZR

M7ZC 7SC0ENZR

Model	Optics	Technology	Mount	Color	VDC	Amps	Patterns	Cable	Size		
6SC0ENZR	600 Series		Surface			1.5			4.125" (105mm) H x		
60C0ELZR	600 Series		Recess			2			6.5" (165mm) W x 1.75" (44mm) D		
7SC0ENZR	700 Carios		Surface			2			3.063" (78mm) H x		
70C0ELZR	700 Series		Recess			2			7.25" (184mm) W x 1.75" (44mm) D		
9SC0ENZR	900 Series		Surface, includes Chrome flange			6		6"	7.125" (181mm) H x 9.125" (232mm) W x 1.75" (44mm) D		
M6ZC	M6 Series	Super-LED	Surface	W	12	2	Steady	Pigtail	4.313" (109mm) H x 6.75" (170mm) W x 1.375" (35mm) D		
M7ZC	M7 Series		ourido				2.25/peak 0.9/avg			3.375" (86mm) H x 7.625" (194mm) W x 1.375" (35mm) D	
M9LZC	M9 Series		Surface, includes Chrome flange					6			6.5" (165mm) H x 10.375" (263mm) W x 1.375" (35mm) D
C9SL	SurfaceMax <sup>™</sup>		Surface, includes Chrome flange			6		12" pigtail	8.133" (207mm) H x 10.128" (257mm) W x 2.001" (51mm) D		

M6	M7	M9	600	700	900	Option Description
M6FC	M7FC	M9FC	6EFLANGE	7EFLANGE	90FLANGC	Chrome plated flange
M6FB	M7FB	M9FB	6FLANGEB	7FLANGEB	90FLANGB	Black flange













M6FC

M7FB

6EFLANGE

6FLANGEB

7EFLANGE

7FLANGEB

## **Interior Lighting**

- NEW Strip-Lite™ Plus Compartment Light is available in High or Low intensity models
- Super-LED® model 86CE1 has 12 diodes and Hi/Low control and is certified to KKK 1822-F when properly installed
- LED 2" Round Series includes 2.5" adapter for customer supplied 2.5" grommet, plus a 3" and 3.5" flange mount
- Fluorent Plus<sup>™</sup> Series is available in increments of 9" (228mm) and includes both a C clip for snap-in and P clip for fixed mounting. Silicone rubber end caps
- Hard-coated lenses minimize UV damage and resist scratches
- Five year warranty









20C0CDCR

5GC0CCCR



PSCOMPH with PSFC



F18PC

Model	Optics	Technology	Mount	VDC	Amps	Cable	Size
86CE1	Rectangular interior dome	Super-LED	Requires cut-out, includes flange		2/high 0.20/low		6.438"(163mm) H x 8.188"(208mm) W x 1.25"(32mm) D
T0CACCCR	2" Round compartment	5mm LED	Surface		0.025	6" Pigtail	2" (51mm) Dia.
20C0CDCR	2G Series						
20C0CDCD	(4" round) compartment	Super-LED 12 diode	Surface mount requires optional mounting		0.360	6" Pigtail, includes Deutsch® connector	4" (102mm) Dia.
5GC0CCCR	5G Series compartment	Super-LED	Includes Black grommet, requires optional mounting		0.525	525	3.188" ( 81mm) H x 7.438" (189mm) W x1.5" (38mm) D
NEW PSCOMPL	Strip-Lite	Super-LLD		12	0.41		0.525" (3mm) H X 1.68" (43mm) W,
NEW PSCOMPH	Plus				0.83		11.11" (282mm) L
F09PC					0.06		0.625" (16mm) H x 9" (228mm) W
F18PC					0.125	6" Pigtail	0.625" (16mm) H x 18" (457mm) W
F27PC	Fluorent Plus		Surface		0.16		0.625" (16mm) H x 27" (686mm) W
F36PC	compartment Super-LED 0.	Super-LED		0.18		0.625" (16mm) H x 36" (914mm) W	
F45PC	tube lighting				0.24		0.625" (16mm) H x 45" (114cm) W
F54PC					0.32		0.625" (16mm) H x 54" (137cm) W
F63PC					0.42		0.625" (16mm) H x 63" (160cm) W

Model	Series	Option Description
TFLANGEC		Surface mount Chrome plated flange kit
TFLANGEB	2" Round	Surface mount Black flange kit
TGROM2		Grommet mounting kit
2GFLANGC		Surface mount Chrome plated flange kit
2GFLANGB	2G (4" Round)	Surface mount Black flange kit
2GROMMET		Grommet mounting kit

Model	Series	Option Description
5GFLANGC	5G	Surface mount Chrome plated flange kit
5GFLANGB	30	Surface mount Black flange kit
PSBKT451		45° stainless steel bracket
PSBKT1	Strip-Lite	Guard for use with or without 45° angle bracket

















ANGEC

## **Interior Lighting**

- 3" Round Red, Red/White, and Blue/White are designed for better night vision and includes independent control of color and White light
- 6" Round extreme low profile surface mount is available in 24 volt models. Certified for NFPA 1901 and NFPA 1917 primary or alternative spec when properly configured
- 700 Series has illuminated switches
- 8" Round has high lumen output of 1,000/Hi and 80/Low, simulating natural light at midday. Certified to meet KKK-1822F requirements when properly installed
- Hard-coated lenses minimize UV damage and resist scratches
- Five year warranty







3SROCDRR

60C0EJCS

3SC0CDCR

60C0EHCR



60CBEGCS



60CREGCS

70CREGCS

80C0EHCR

80C00EZR

8WC00EZR

80CBEHCR

80CREHCR

Model	Optics	Technology	Mount	Housing	Switch	VDC	Amps	Cable	Size	
3SC0CDCR		Compartment White		Rubber gasket housing	-		0.380			
3SR0CDRR	3" Round	Nighttime illumination, Red	Surface Optional mounting available			_	0.300		3" (76mm) Dia.	
3SBCCDCR	LED	Compartment split Blue/White					0.310			
3SRCCDCR		Compartment split Red/White					0.510			
60C0EHCR		Compartment 18 diode, White			-		1.2/high 0.13/low			
60C0EJCS		Compartment 6 diode, White	On/Off		0.70/high					
60CBEGCS	6" Round Super-LED®	Compartment 6 Blue diodes & 6 White diodes	Surface	-	Dual switches for On/Off color and		0.70/White 0.50/Blue	6" Pigtail	6" (152mm) Dia. x 0.625" (16mm) D	
60CREGCS		Compartment 6 Red diodes & 6 White diodes			On/ Off and White	12	0.70/White 0.50/Red			
70CREGCS	700 Series	Compartment 30 Red diodes & 30 White diodes			Backlighted dual switches for On/Off color and White		0.35/White 0.50/Red 2mA/switch		3.063" (78mm) H x 7.25" (184mm) W x 1.25" (31mm) D	
80C0EHCR			Chrome flange			1.2/hiah				
80C00EZR	light		Fits 8" cutout with spring		Built-in		0.13/low			
8WC00EZR		18 Diode, White	clip mounting, no mounting hardware required	White flange	Hi/Low intensity				8.625" (218mm) Dia. x 1" (24mm) D	
80CBEHCR		6 White diodes 3 Blue diodes	4 Screws	Chrome			1.5/White			
80CREHCR		6 White diodes 3 Red diodes	4 3016WS	flange			0.50/color			

Model	3" Round Options
3FLANGEC	Chrome plated flange, surface mount
3GROMMET	Grommet mount





Model	700 Series Options
7EFLANGE	Chrome plated flange kit
7FLANGEB	Black flange kit

WARNING: These products may contain chemicals known to the State of California to cause cancer and birth defects or other reproductive harm. For more information, visit whelen.com/regulatory.

# Illumination, Marker or Clearance, & Tank Light

- NEW Strip-Lite Plus XL Tank Light provides consistent intensity between colors when measuring the volume level in ¼ increments
- 0S™ Series includes Chrome housing. It's 45° angle illuminates step surfaces and areas needing angled lighting. Interior or exterior use
- 2" Round Series marker or clearance light includes 2.5" adapter for customer supplied 2.5" grommet, plus a 3" and 3.5" flange mount
- PEL Series has 40° downward projected light for illumination of vehicle's perimeter
- Hard-coated lenses minimize environmental damage from sand, sun, salt, and road chemicals
- Includes 6" pigtail
- Five year warranty



Model	Optics	Technology	Application	Mount	Color	Lens	Housing	VDC	Amps	Patterns	Size		
0SC0EDCR			White	e	W				0.3	,	1" (25mm) H x 1.5" (38mm) W x 0.5" (13mm) D		
0AC0EDCR	OS Series		illumination		VV	Clear	Chrome				1" ( 25mm) H x 1.875" (48mm) W x 0.875" (21mm) D		
0SA00MCR					А						1" (25mm) H x 1.5" (38mm) W x		
0SR00MCR		LED	Marker or		R						0.5" (13mm) D		
T0A00MAR	2"		clearance	Surface	А	А		12	0.8/max 0.5/avg	.	2" (51mm) Dia.		
T0R00MRR	Round				R	R	_				2 (3111111) bia.		
NEW PSTANK2	Strip-Lite™ Plus XL				Fluid indicator		R,A, B,G		Black		0.083 per color		0.85" (22mm) H 2.34" (594 mm) W 11.14" (283 mm) L w/ flange
PELCC		PEL Super-LED®	Ground perimeter lighting			Clear	Chrome		0.85				
PELCB					W		Black		0.00		2.25" (56mm) H x 7.875" (201mm) W x		
PELCC4	Series	Super LLD			V V		Chrome	24	0.37		1.625" (42mm) D		
PELCB4							Black	24	0.37				

Model	2" Round Option Description
TGROM2	Rubber grommet mount
TFLANGEC	Surface mount flange, Chrome
TFLANGEB	Surface mount flange, Black
PSXLFC	Chrome Flange









PSXLFC

## **PAR Replacement Lamps**

- PAR lights have heavy-duty heatsink and industry standard brass slotted head connection point
- Hard-coated lenses minimize environmental damage from sand, sun, salt, and road chemicals
- Includes 6" pigtail
- Five year warranty





P46SLC

P46FLC







P46WLC

P46S2R

Model	Optics	Technology	Application	Mount	Color	Lens	Housing	VDC	Amps	Patterns	Size	
P46SLC			2° Spotlight		W	Clear			2.3		5.625" (144mm) Dia	
P46SLCX			2 Spottigit		VV	Smoked			2.3		x 2.688" (69mm) D	
P46FL*			8° Spotlight	-	R, B, A, or W	Clear				Steady		
P46FLCX					W	Smoked			1.0			
P46WL*			20° x 60°		Duor in	R, B, A, or W	Clear	Disale		1.9		
P46WLCX	PAR-46	Cupar I FD®	Floodlight	Drop-in replacement for outdated	W	Smoked	Black powder coated	12			1	
P46S2*		Super-LED®	8° Spotlight with Blue or Red warning	halogen spotlight lamps		aluminum	die-cast aluminum heatsink			1 wire control for Spot and Warning		
P46S2X			8° Spotlight with California		W/R				1.0 Warning			
P46S2X2			Steady Red		R/W	Clear			1.4			
P46S2*3			8° Spotlight with Blue or Red warning		R with B, or R	Glear			Spotlight	1 wire control for Spot, Warning with alternating flash		
P36SLC	PAR-36		2° Spotlight		W			12/24	0.85 @ 12 VDC 0.325 @ 24 VDC	Steady	4.5" (111mm) Dia. x 2" (51mm) D	

Replace symbol \* in model number with letter indicating color desired: B=Blue, R=Red





**24 VDC Lightheads**Special order, contact factory for availability. Non-returnable, non-cancelable. See 12V page for photo and details

		,,,	F3 F	
Model	Series	Description	Color	12V Page
0SU0EDCR	0S Series	Illumination light	White	19
20U0CDCR	4"Round, 2G Series	Compartment light, level 3 intensity, optional mounting purchased separately	White	26
NEW 3SU00FCR		Flashing warning	W with Clear Lens	
NEW 3SS00FAR	3" Round	Flashing warning	A with A Lens	16
NEW 3SW00FRR	-	Flashing warning	R with R Lens	
50S03ZAR		TIR6™ Super-LED® warning	A with A Lens	
50T03ZBR	500 Series	TIR6 Super-LED warning	B with B Lens	20
50W03ZRR		TIR6 Super-LED warning	R with R Lens	
60U0EHCR	C" Dound	Super-LED ambulance interior light, surface mount	White	0.7
60U0EJCS	6" Round	6 LED interior light, surface mount, includes switch	White	27
7SU0ENZR	700 Series	Gradient Opti-Scenelight™, surface mount	White	25
9SU0ENZR		Super-LED Gradient Opti-Scenelight, surface mount	White with Chrome Flange	25
90BTT4	900 Series	900 Series, 5mm brake/tail/turn, 2 flash patterns	Red	22
NEW C9SL4	SurfaceMax™	Scenelight, Includes Chrome Flange		25
LINZ6*24	LINZ6™ Series	Linear Super-LED warning	A, B, R, or W, with Clear Lens	14
M2*24	211420 001100	Super-LED warning with Scan-Lock™ flash patterns	A, B, R, or W, with Color Lens	
M2W*24	M2 Series	Super-LED warning, wide-angle	A, B, R, or W, with Color Lens	
M2W*C24	M2 Series	Super-LED warning, wide-angle	A, B, R, or W, with Clear Lens	11
M4*24	M4 Series	Super-LED warning with Scan-Lock flash patterns	A, B, R, or W, with Color Lens	
M6*24	IVIT OCITOS	Super-LED warning with Scan-Lock flash patterns	A, B, R, or W, with Color Lens	
M6*C24	-	Super-LED warning with Scan-Lock flash patterns	A, B, R, or W, with Clear Lens	12
NEW M6V2*4	M6 Series		A, B, R, or W, with Clear Lens	12
		V-Series <sup>™</sup> , combination 180° warning and perimeter light		00
M6BTT24		Brake/Tail/Turn light	R with R Lens	23
M6BUW24		Back-Up light	W with Clear Lens	23
M6T24		Amber turn signal, sequential arrow	A with A Lens	23
M6ZC24		Super-LED Gradient Scenelight	W with Clear Lens	25
M7*24	M7 Series	Super-LED warning with Scan-Lock flash patterns	A, B, R, or W, with Color Lens	12
M7ZC24	00.100	Super-LED Gradient Scenelight	W with Clear Lens	25
M9*24		Super-LED warning with Scan-Lock flash patterns	A, B, R, or W, with Color Lens	
NEW M9V2*4C	M9 Series	V-Series combination 180° warning and perimeter light	A, B, R, or W, with Chrome flange	13
NEW M9V2*4B		V-Series combination 180° warning and perimeter light	A, B, R, or W, with Black flange	
MCRNS*4	Micron™	Super-LED warning, surface mount	A or W, with Black Flange	8
MPB4B		Super-LED work light, bail/stud mount	W with Black Housing	
MPB4W	Pioneer™	Super-LED work light, bail/stud mount	Wwith White Housing	
MPP4W	Micro™	Super-LED work light, low profile pedestal/swivel mount	W with White Housing	
MPR4W		Super-LED work light, straight recessed mount	W with White Housing	
NP6B4B	Dianage Nama <sup>TM</sup>	Work/scene light, 6-LED, with bail mount	W with Black Housing	
NP6B4W	Pioneer Nano™	Work/scene light, 6-LED, with bail mount	W with White Housing	
NEW PFH14		Single panel, Super-LED flood light	W with White Housing	
NEW PFH24	Pioneer Plus™	Dual panel, Super-LED flood light	W with White Housing	
NEW PFH1P04		Single panel with pole/pedestal mount adapter	W with White Housing	31
NEW PCH14		Single panel combination flood/spot with Proclera® silicone optics	W with White Housing	
NEW PCH14P		Single panel with pole/pedestal mount adapter, combination flood/ spot with Proclera silicone optics	W with White Housing	
NEW PCH14P1	Pioneer	Single panel with pole/pedestal mount adapter and On/Off switch, combination flood/spot with Proclera silicone optics	W with White Housing	
NEW PCH24		Dual panel combination flood/spot with Proclera silicone optics	W with White Housing	
NEW PCH24P		Dual panel with pole/pedestal mount adapter, combination flood/spot with Proclera silicone optics	W with White Housing	
NEW PCH24P1	Pioneer	Dual panel with pole/pedestal mount adapter and on/off switch, combination flood/spot with Proclera silicone optics	W with White Housing	31
P46HHS4	PAR-46	Super-LED handheld spotlight, includes cigar cord, On/Off switch and magnet	W with Black Housing	29

 $Replace \ symbol ^{\star} \ in \ model \ number \ with \ letter \ indicating \ color \ desired: \ A=Amber, \ B=Blue, \ C=White, \ R=Red$ For PAR, Pioneer and Wing Plow lights, request Whelen Product Bulletin for more information

WARNING: These products may contain chemicals known to the State of California to cause cancer and birth defects or other reproductive harm. For more

#### **24 VDC Lightheads Continued**

Model	Series	Description	Color	12V Page
PELCB4	PEL Series	Super-LED perimeter enhancement light	W with Black Housing	28
PELCC4	PEL Selles	Super-LED perimeter enhancement light	W with Chrome Housing	20
PFBP12C4	PAR-36	Round 12 diode Super-LED flood light, with pedestal/swivel mount and an On/Off switch	W with Chrome Rear Cover	29
VTX609*4	Vertex™	Omni directional Super-LED warning	A, B, R, or W, with Clear Lens	18
NEW IONSM*4		Surface mount	A, B, R, or W, with Black housing	4
WIONSC*4	ION™ Series	Wide-angle Super-LED warning, surface mount	A, B, R, or W, with Chrome Flange	5
WIONSM*4		Wide-angle Super-LED warning, surface mount	A or W, with Black Flange	
WPLWZ3A4	Wing Plow <sup>™</sup>	2 LINZ6™ Super-LED warning lights, one for when plow is in use and one for when plow is stowed	А	14
NEW PSCOMPH4	Strip-Lite™ Plus Series	Compartment Light, High Intensity	W with Black Flange	26

Replace symbol\* in model number with letter indicating color desired: A=Amber, B=Blue, C=White, R=Red

## **Pioneer™ Series Work Lights**

With their structural design and innovative optic technology, Whelen's Pioneer Series Super-LED® Work Lights are reliable and efficient. Models feature a variety of sizes and mounting options for every application and price point. For more information, request Whelen's Pioneer Series catalog



#### Pioneer LiFe™





Pioneer Micro™











#### **Pioneer Mounting Options**

#### Pioneer SlimLine™







#### Pioneer & Pioneer Plus™ NEW With Proclera® Silicone Optics



#### Pioneer Ouad™



#### **Pioneer Surface Mount**

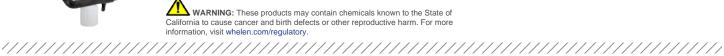


#### Pioneer Max™











51 Winthrop Road Chester, Connecticut 06412-0684 (860) 526-9504 www.whelen.com

#### ISO 9001 Registered QMS

Distributed by:

WhelenENG











